

Benchmark

... is a standard or point of reference against which things may be compared.



FLOWING, LIGHT-FILLED SPACES. SUPERB BUILD QUALITY. EARTHWORKS, COUNCIL FEES AND CONNECTIONS INCLUDED.

All of these, and more, are standard inclusions when you choose Bellriver to construct your new home. But perhaps you'd like to take it to the next level.



DESIGNER INCLUSIONS

DESIGNER KITCHEN & LAUNDRY INCLUSIONS

- ✓ 20mm Caesarstone benchtops to kitchen
- ✓ Westinghouse 900mm Electric Ceramic Cooktop
- ✓ Westinghouse 900mm Stainless Steel under bench oven
- ✓ Westinghouse 900mm Stainless Steel canopy rangehood
- ✓ Westinghouse 600mm Stainless Steel Dishwasher
- ✓ Soft closers to kitchen cabinetry
- Overhead cupboards to the kitchen as per design
- ✓ Tiled splashback to kitchen
- ✓ Kitchen layout is design specific
- ✓ Designer handles
- Square Edge White melamine shelving to pantry
- Polytec square edge melamine laminated finish to doors, drawer fronts and end panels
- ✓ Stylus Basis sink mixer with goose neck spout in chrome to the kitchen
- Stylus Basis sink mixer with swivel spout in chrome to the Laundry
- ✓ Microwave space provisions
- ✓ Laundry: Clark Stainless Steel freestanding laundry tub with white cupboard
- ✓ Bulkheads in kitchen as per design
- ✓ Bank of drawers
- ✓ Stylus Radiant double bowl kitchen sink

DESIGNER BATHROOM INCLUSIONS

- ✓ Clark Round Freestanding bath
- Polished edge mirrors to suit width of vanities
- ✓ Stylus Basis mixer taps in chrome to basins, baths, showers and vanity units
- ✓ Stylus Basis towel rails, towel rings and toilet roll holders in Chrome
- Stylus Prima close-coupled toilet suites with soft close lids
- Wall hung vanities with Polytec square edge melamine laminated finish to doors and end panels
- ✓ Semi frameless shower screens
- ✓ 20mm Caesarstone Benchtops to vanities
- Clark square inset basins with chrome pop-up wastes
- ✓ Designer handles



SUSTAINABILITY 7 STAR BASIX INCLUSIONS

- CSR Bradford R2.5 insulation to external walls
- ✓ CSR Bradford R2.5 insulation to internal wet area walls
- CSR Bradford R6.0 insulation to ceilings under roof
- Sarking to underside of tiled roof
- Rinnai Heat Pump Hot Water System
- ✓ 6.38mm ComfortPlus single clear glazing to windows and sliding doors (excludes wet areas)
- CSR Bradford Enviroseal wall wrap to external wall frame
- ✓ Actron-Ducted Air Conditioning
- ✓ BASIX certified #
- ✓ 7 Star NatHERS rating #
- ✓ 5 Star WELS rated basin tapware
- ✓ 3 Star WELS rated shower heads
- ✓ 4 Star WELS rated toilet suite
- M Class Waffle Pod insulated slab system
- ✓ 3000L Rainwater tank connected washing machine, toilets & one outdoor tap
- Draft seals to external hinged doors and internal Garage door

INTERNAL INCLUSIONS

- ✓ 2590mm Ceiling height to ground floor
- ✓ Flooring throughout:
 - Timber laminate to Entry, Kitchen, Meals and Living areas
 - Carpet to remainder of home excluding wet areas
- ✓ 90mm internal wall frame thickness
- ✓ Taubman's Endure 3 Coat Paint System
- ✓ CSR Gyprock 90mm Cove cornice
- ✓ 25 LED Downlight package
- ✓ Oyster light fittings to bedroom lights
- Clipsal Iconic Double power points to all rooms
- ✓ Hard-wired smoke detectors as required
- ✓ Staircase:
 - Enclosed MDF treads and risers with carpet finish
 - Timber stringers in paint finish
 - Steel balusters with timber handrail in paint finish
- Corinthian flush panel internal doors in paint finish including robes
- ✓ Gainsborough Bela door furniture to internal
- ✓ Corinthian 66mm x 18mm beveled pine skirtings and architraves in paint finish
- ✓ Square edge white melamine to all robes and cupboards
 - Top shelf and hanging rail to Bedroom robes
 - · Four shelves to Linen cupboards

EXTERNAL INCLUSIONS

- Brick veneer construction with PGH Bricks and off-white mortar
- James Hardie Hardie Plank weatherboards to lightweight clad areas
- ✓ James Hardie Hardiflex lined eaves
- ✓ James Hardie Hardiflex lined Porch ceiling
- Corinthian primed solid core door to front entry
- ✓ Sliding external laundry door where applicable
- CSR Gyprock plasterboard lined Alfresco ceiling, James Hardie Hardiflex lining to beams and timber trims to perimeter of ceiling
- ✓ Remote control to garage door/s
- ✓ Colorbond Sectional Garage door to garage entry openings
- ✓ 2 x external taps
- ✓ CSR Monier roof tiles
- ✓ Colorbond fascia and gutter
- ✓ Light to Porch, Alfresco and Laundry door
- Gainsborough Bela door furniture to external doors in stain chrome and keyed alike

COMFORT INCLUSIONS

- Termite treatment barrier to perimeter of house and slab penetrations.
- ✓ Quality Assurance inspection by Tyrrells[®] independent building inspector at pre-linings and handover, with Tyrrells[®] Quality Certificate at settlement
- House clean, site clean and high pressure brick clean on completion
- Security keyed window and door locks to all aluminium doors and windows

CONECT*

SITE COSTS & SERVICE CONNECTIONS

- ✓ Council Fees
- ✓ Warranty Insurance
- ✓ BASIX Certification
- ✓ Contour Survey
- ✓ Soil Test
- ✓ Engineering
- ✓ Site toilet
- ✓ Site fence
- Sediment Control fencing
- Temporary Site Access Driveway
- ✓ Site Excavation & Preparation
- Import and Export of Fill
- ✓ Site Clean
- Electrical Connection
- ✓ Water & Sewer Connection
- Under slab pier package
- ✓ Water tank
- ✓ Concrete Pump



OUR PARTNERS

It's all about true partnerships.

During Bellriver's 30 years operating in the industry we have established deep relationships within the industry.

CARE. COLLABORATION. CERTAINTY.







DESIGNER KITCHEN & LAUNDRY INCLUSIONS







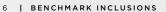
- 1. 20mm Caesarstone benchtops to kitchen
- 2. Westinghouse 900mm electric ceramic cooktop
- 3. Westinghouse 900mm Stainless Steel under bench oven
- 4. Westinghouse 900mm Stainless Steel canopy rangehood
- 5. Westinghouse 600mm Stainless Steel Dishwasher
- 6. Soft closers to kitchen cabinetry

- Overhead cupboards to the kitchen as per design
- 8. Tiled splashback to kitchen
- 9. Kitchen layout is design specific
- 10. Designer handles
- 1. Square Edge White melamine shelving to pantry
- 12 Polytec square edge melamine laminated finish to doors, drawer fronts and end panels
- 13. Stylus Basis sink mixer with goose neck spout in chrome to the kitchen
- 14. Stylus Radiant double bowl Kitchen sink
- 5. Microwave space provisions
- 6. Bulkheads in kitchen as per design
- 17. Bank of drawers
- Clark stainless steel freestanding Laundry tub with white cupboard
- 9. Stylus Basis sink mixer with swivel spout in chrome to the Laundry

















BENCHM\RK




DESIGNER BATHROOM INCLUSIONS









- 1 Clark Round Freestanding bath
- 2 Polished edge mirrors to suit width of vanities
- 3 Stylus Basis mixer taps in chrome to basins, baths, showers and vanity units
- Stylus Basis towel rails, towel rings and toilet roll holders in Chrome
- 5 Stylus Prima Close-Coupled toilet suites with soft close lids

- 20mm Caesarstone benchtops to vanities
- 7 Clark square inset basins with chrome pop-up wastes
- 8 Wall hung vanities with Polytec square edge melamine laminated finish to doors and end panel
- 9 Designer handles

3


O Semi frameless shower screens

SUSTAINABILITY 7 STAR BASIX INCLUSIONS


















- 1. CSR Bradford R2.5 insulation to external walls
- 2. CSR Bradford R2.5 insulation to internal wet areas walls
- 3. CSR Bradford R6.0 insulation to ceilings under roofs
- 4. Sarking to underside of tiled roof
- 5. Rinnai heat pump hot Water System
- 6. 6.38mm ComfortPlus single clear glazing to windows and sliding doors (exclude wet areas)
- 7. CSR Bradford Enviroseal wall wrap to eternal wall frame
- 8. Actron-Ducted Air Conditioning
- 9. BASIX certified #

- 10. 7 star NaTHERS rating #
- 11. 5 Star WELS rated basin tapware
- 12. 3 Star WELS rated shower heads
- 13. 4 Star WELS rated toilet suites
- 14. Draft seals to external hinged doors and internal Garage door
- 15. M Class waffle pod insulated slab system
- 3000L Rainwater tank connected to washing machine, toilets and outdoor tap









INTERNAL INCLUSIONS











- 1 2590mm Ceiling height to ground floor
- 2 Flooring throughout:
 - Timber laminate to Entry, Kitchen, Meals and Living
 - · Carpet to remainder of home excluding wet
- 3 90mm internal wall frame thickness
- 4 Taubman's Endure 3 Coat Paint System
- 5 CSR Gyprock 90mm Cove cornice
- 6 25 x LED downlight package
- 7 Oyster light fittings to bedroom lights

- 8 Clipsal Iconic double power points to all rooms
- 9 Hard-wired smoke detectors as required
- 10 Staircase:
 - Enclosed MDF treads and risers with carpet finish
 - Timber stringers in paint finish
 - Steel balusters with timber handrail in paint
- 11 Corinthian flush panel internal doors in paint finish including robes
- 12 Corinthian 66mm x 18mm beveled pine skirtings and architraves in paint finish
- 13 Gainsborough Bela door furniture to internal doors
- 14 Square edge white melamine shelving to all robes and cupboards
 - Top shelf and hanging rail to Bedroom robes
 - Four shelves to Linen Cupboards

BENCHM\RK



EXTERNAL INCLUSIONS





Monier ROOFING

10

Collond

12

- 1 Brick veneer construction with PGH bricks, with off-white mortar
- James Hardie Hardie Plank weatherboards to lightweight clad areas
- 3 James Hardie Hardiflex lined eaves
- 4 Corinthian primed solid core door to front entry
- 5 Sliding external laundry door
- James Hardie Hardiflex lined Porch ceiling
- CSR Gyprock plasterboard lined Alfresco ceiling, James Hardie Hardiflex lining to beams and timber trims to perimeter of ceiling
- 8 Remote control to garage door


- 9 Colorbond Sectional Garage door to garage entry opening
- 10 2 x external taps
- 11 CSR Monier roof tiles
- 12 Colorbond fascia and gutter
- 13 Light Porch, Alfresco and Laundry door
- 14 Gainsborough Bela door furniture to external doors in satin chrome and keyed alike

COMFORT INCLUSIONS



tyrrells building advisory

EXPERTS WHEN BUYING OR BUILDING



- 1. Termite treatment barrier to perimeter of house and slab penetrations.
- 2. Quality Assurance inspection by Tyrrells® independent building inspector at pre-linings
- and handover, with Tyrrells® Quality Certificate
- Security Keyed Window and Door locks to all Aluminium Doors and Windows
- 4. House clean, site clean and high pressure brick clean on completion





SITE COSTS & SERVICE CONNECTION INCLUSIONS





CONNECT

Most builders exclude the essential site costs, service connections and environmental requirements from the base price.

Bellriver's Benchmark Inclusions means our pricing is all inclusive everything is included upfront – no hidden surprises



Our Benchmark Inclusions provides you with the standard building elements to "Connect" you with your Benchmark base price.

These are summarised as follows:

- Council Fees
- Warranty Insurance
- BASIX Certification
- Contour Survey
- Soil Test
- Engineering
- Site fence
- Site toilet
- Sediment Control fencing

- Temporary Site Access Driveway
- Site Excavation & Preparation
- Import and Export of Fill
- Site Clean
- Electrical Connection
- Water & Sewer Connection
- Under slab pier package
- Water tank
- · Concrete Pump



YOUR 10 POINT GUIDE TO A BETTER HOME

A SMOOTH, STRESS-FREE GUIDE TO HELP YOU CHOOSE, AND ALL YOU NEED TO KNOW ABOUT

We are here to help you holistically. Please tick or untick each point to know your rating.

HOLISTIC. HOME. GUIDE.





DESIGN

- Have you had a design consultation and comprehensively addressed all your design requirements?
- Has the builder got a design consultation questionnaire checklist to ensure all requirements are addressed?
- Have you received a scaled copy of the floor plan so you can check dimensions of all areas?
- Has the design been sited on the allotment to confirm compliance with lot specific guidelines?
- Have you viewed a siting showing the North point, to ensure you are happy with the aspect of the home?



BRAND

- Are all material brands provided, and is your builder aligned with reputable brands such as:
 - CSR
 - PGH
 - · Actron Air
 - Gainsborough
 - Rinnai
 - HPM
 - Westinghouse
 - Colorbond
 - Taubmans
 - Corinthian Doors
 - De Lorenzo Tiles
 - Polytech
 - Caesarstone
 - Caroma







QUALITY

- Is your builder providing a quality assurance program?
- Will the home be handed over with a Quality Accreditation Certificate at Settlement?
- Will the builder use an independent auditor? Example: https://www.tyrrells. com/services/building/



PROJECT MANAGEMENT

- Will the site supervisor hold a current builders licence?
- How many years experience does the site supervisor have in building new homes?
- O Can you confirm the process if the building takes longer than expected, and will the builder make a contribution to your rent payments?



ALLOCATED SITE START

- O Has your builder got a site start allocation program?
- O Have you been provided with a site start allocation date?
- O Can you confirm when the tender price will expire and be subject to review and a possible increase?
- O Does the builder regulate how many homes started per month to ensure there is control around which contractors work on each job site?



CUSTOMER SERVICE

- What do other customers say about the builder?
- Have you got a single point of contact with the builder?
- What communication systems are in place to ensure the customer is kept informed during the process?



EXPERIENCE

- How long has your builder been in business building new homes?
- Does the builder have a seamless. closed loop workflow system to ensure the project is tracked and monitored and progressed forward to schedule?



SITE COSTS

- Are site costs fixed?
- o Is the land unregistered at time of tendering? If so, in what circumstance may the price increase when the land becomes registered and survey and soil testing of the site is done?



CORPORATE FOUNDATION & BUSINESS MANAGEMENT

- What is the builders mission statement?
- O What is the builders vision statement?
- What are the core values of the organisation?
- Is the company 100% Australian owned?



INCLUSIONS

- O Can you confirm the key items are included, such as:
 - Stone benchtops?
 - · Soft closers to toilet seats?
 - Soft closers to cupboard doors and drawers?
 - · Light fittings and light bulbs?
 - Floor coverings
 - · Ducted Air Conditioning







OUR WORD

BOND

OUR PROMISES TO YOU

With You, All The Way

As an Australian family owned company with over 30 years of unwavering commitment, we stand by you from concept to creation. With a legacy of delivering thousands of dream homes, we ensure your journey is teamless and your dream home becomes a reality. Will be there with you every step of the way.

Fixed Price Contract

Our prices are fived upfront, ensuring transparency and no unexpected costs.** What you see is what you get.

Rental Guarantee

If we don't complete building your new home in the contracted build time, we will pay your rent until we do. 41

Build Start Date

We regulate the number of homes we start each month to ensure we can monitor quality and time frames and maintain a consistent team on each job site. You will know up front when your house will commence construction. 49

Guaranteed Build Time

We are so confident in our streamlined processes that we offer a Guaranteed Build Time for both single and double storey homes. At Beliniver, we understand the importance of knowing when you'll step into your new home, and that's why we stand by our gromise to deliver on time. **

Hit Rock, We Pay

Should we filt rock charms the communition of your new home, we will pay.

There's no variations for hidden site conditions during construction. **

1800 200 888 | bellriverhomes.com.au

NOTE: CONTROL OF Instance or assume for residence maked or any element student was assumed. More in tractice and any element for light student. As an interference of instance and only one of the student and one of the student of th



DISPLAY CENTRE TOURS



DISPLAY CENTRE
LOCATIONS



Visit bellriverhomes.com.au for homes on display and sales centre opening hours.

1800 200 888 bellriverhomes.com.au



*Terms & Conditions: Benchmark Inclusions applies to Construct, Knock Down re-build contracts & some House & Land contracts. There are however some House & Land Contracts that are not are not eligible. Images used are for illustrative purposes only. Photos in this brochure may contain items that are not included in the inclusions. Please refer to sales consultant for exact product images and descriptions. Inclusion ranges are to be selected from Bellriver's standard range of colours. Items contained within these inclusions may be altered, substituted or suppliers changed without notice. #BASIX and Nathers certification subject to design, land orientation, house siting, selected external colours, structural and window modifications. Upon Basix and Nathers assessment, should any additional upgrades be necessary, these will be raised via variation to the client. Builders Lic. 61247C. Pricelist Effective Date: January 2024. JBEZ300006.